



Contents

SEVIS Name Standards	1
SEVIS Name Fields	2
SEVIS Name Standards Tied to Standards for Machine-readable Passport	3
Applying the New Name Standards	3
Preparing for the New Name Standards	4
Appendix 1: Machine-readable Passport Name Standards	5
Understanding the Machine-readable Passport	5
Name Standards in the Visual Inspection Zone (VIZ)	5
Name Standards in the Machine-readable Zone (MRZ)	6
Transliteration of Names	7
Appendix 2: Comparison of Names in Standard Passports	10
Appendix 3: Exceptional Situations	12
Missing Passport MRZ	12
SEVIS Name Order	12
Unclear Name Order	14
Names-Related Resources	15
Bibliography	15
Document Revision History	15

SEVP will implement a set of standards for all nonimmigrant names entered into SEVIS. This user guide describes the new standards and their relationship to names written in passports.

SEVIS Name Standards

Name standards help SEVIS users:

- Comply with the standards governing machine-readable passports.
- Convert foreign names into standardized formats.
- Get better results when searching for names in government systems.
- Improve the accuracy of name matching with other government systems.
- Prevent the unacceptable entry of characters found in some names.



SEVIS Name Fields

SEVIS name fields will be long enough to capture the full name. Use the information entered in the Machine-Readable Zone (MRZ) of a passport as a guide when entering names in SEVIS.

Field Names	Standards
Surname/Primary Name (40-character limit)	 Surname or the primary identifier as shown in the MRZ of the passport Invalid entries: LNU Unknown Not Applicable None UNK and NA entries will require confirmation that this is actually the nonimmigrant's name Required
Given Name (80-character limit)	 Names not in the Surname/Primary name Secondary identifier in the MRZ Invalid entries: FNU Unknown Not Applicable None UNK and NA entries will require confirmation that this is actually the nonimmigrant's name
Suffix	 Drop-down list in SEVIS (no changes) Not in the MRZ
Preferred Name (145-character limit)	 Pre-populated in SEVIS, if left blank Editable Allows entry in SEVIS of the name used by the school/sponsor, if different from the fields above. Examples: Susan Zhang, instead of, Yibin Zhang Helene Muller-Garcon, instead of, Hélène Müller-Garçon Comma and one space allowed before a suffix Period is allowed in suffix Allows alphabetical characters with the following diacritical marks: ", ^, `, ', °, ;
Passport Name (39-character limit)	 Not pre-populated Surname/Primary Name written first followed by the Given Name without a comma May be truncated Should reflect the primary and secondary identifiers as written in the MRZ



SEVIS Name Standards Tied to Standards for Machine-readable Passport

Standards for machine-readable passports were put together by an international organization. Read about them here: <u>Document 9303 Machine-readable Travel Documents Volume 1:</u> <u>Machine-readable Passports.</u> These standards have been adapted worldwide.

Here are the SEVIS name standards:

- Upper or lower case Roman alphabet only
- No special characters
- No hyphens, apostrophes, or commas; except in the Preferred Name field
- One space between names

SEVIS names will be consistent with the standards in a passport's MRZ, with a few exceptions.

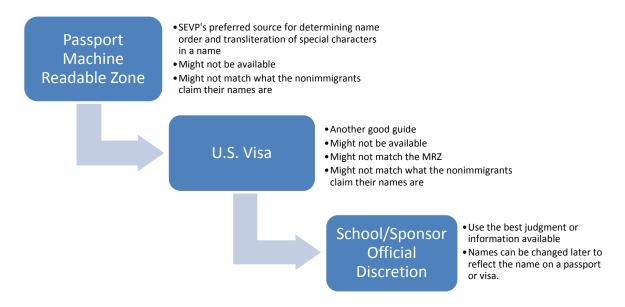
Applying the New Name Standards

Nonimmigrant names entered in SEVIS should match the name in the passport's MRZ. The MRZ reflects the names entered in the Visual Inspection Zone (VIZ) of the biographic page. However, this is not always true.

- 1. Replace any letters with special characters with its SEVIS equivalent. The nonimmigrant's country has determined how to transliterate any special characters. That transliteration is shown in the MRZ, if available. Refer to the <u>Transliteration of Names</u> in the Appendix 1, if it is not.
- **2.** Determine which parts of a nonimmigrant's name belongs in which SEVIS name field. Use the MRZ as a guide to use to determine the order of the names. The nonimmigrant's country has determined which parts of the name it considers to be the primary name.

Note: The MRZ is not always reliable. School and sponsor officials must use their discretion.





Preparing for the New Name Standards

Name standards will be put into effect in 2105. To prepare, schools/sponsors can:

- Become familiar with SEVIS name standards
- Understand the components of the <u>machine-readable passport</u>
- Discuss the standards with other school personnel. This will help determine how name changes may affect other department work processes
- Decide when they want to apply the new standards for new SEVIS records

A report is available that shows the names of nonimmigrants whose names will be affected by the name standardization. It can be downloaded and evaluated. This report is only for information and planning. No action is required.

Note: Only the names of nonimmigrants who are in Active or Initial status are listed on the report.

Send an email to <u>SEVISTechnicalFeedback@ice.dhs.gov</u> with feedback on the name standardizations in the report.

Appendix 1: Machine-readable Passport Name Standards

Understanding the Machine-readable Passport

The face page of a machine-readable passport has two parts:

- Visual Inspection Zone (VIZ)
- Machine-readable Zone (MRZ)

Passport names are broken down into two components used in the VIZ and the MRZ:

- 1. Primary identifier
- 2. Secondary identifier

Issuing countries determine how names are broken down into primary and secondary identifiers. The primary identifier may be the family name or include the entire name. Names not combined with the primary identifier may become part of the secondary identifier. Refer to Figure 3 to determine how a name is shown in the MRZ.

The two sections of the page have different rules about the spelling of names.



Figure 1: Sample Passport Face Page (International Civil Aviation Organization, 2006)¹

Name Standards in the Visual Inspection Zone (VIZ)

The VIZ contains the passport holder's:

Biographic information

5 April 17, 2015

Machine-

readable

¹ Appendix 5 to Section IV (International Civil Aviation Organization, 2006)

- Photograph
- Signature
- Information about the passport itself

National characters are allowed in the VIZ. Transliterations into Roman-based characters should be provided for any names not written in Roman-based characters.

Name Standards in the Machine-readable Zone (MRZ)

The MRZ follows strict rules that determine how passport information is shown. The country that issues the passport converts non-Roman characters into Roman characters. These changes are based on two items:

- 1. List of acceptable characters
- 2. Rules for the conversion of names

Doc 9303 describes this information. It was copied into the <u>Transliteration of Names</u> section of this appendix.

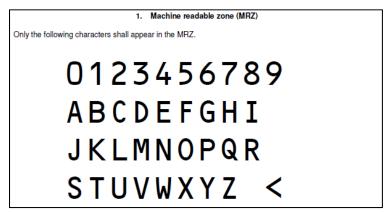


Figure 2: MRZ-Allowable Characters (International Civil Aviation Organization, 2006)²

The following rules apply to the Name field in the MRZ:

- Prefixes and suffixes are omitted
- Numeric characters cannot be used
- Punctuation cannot be used:
 - o Apostrophes are omitted; O'CONNOR becomes OCONNOR
 - o Hyphens are replaced by a filler character; MARIE-THERESE becomes MARIE<THERESE

Names in the MRZ are shown on the first line and limited to 39 characters. As a result, a name might be truncated to fit.

² Appendix 8 to Section IV (International Civil Aviation Organization, 2006)

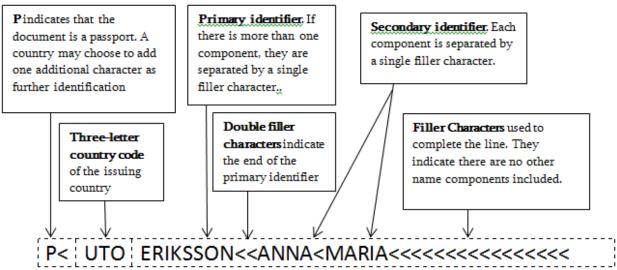


Figure 3: Breakdown of the MRZ Name Field (International Civil Aviation Organization, 2006)³

Transliteration of Names⁴

The following table is from Document 9303. It is a guide used to convert names that have special characters not allowed in the MRZ.

SEVP recommends using the same transliteration for names with the following exceptions:

- \tilde{N} would be **N** or **n** not NXX
- Ü would be Ue or ue not UXX

SEQUENCE NUMBER	NATIONAL CHARACTER	DESCRIPTION	MRZ RECOMMENDED TRANSLITERATION
1	Á	A acute	A
2	À	A grave	A
3	Â	A circumflex	A
4	Ä	A diaeresis	AE
5	Ã	A tilde	A
6	Ă	A breve	A
7	Å	A Ring	AA
8	Ā	A macron	A
9	Ą	A ogonek	A
10	Ć	C acute	С
11	Ĉ	C circumflex	С
12	Č	C caron	С
13	Ċ	C dot accent	С

³ Appendix 3 to Section IV (International Civil Aviation Organization, 2006)

⁴ Appendix 9 to Section IV (International Civil Aviation Organization, 2006)



SEQUENCE	NATIONAL		MRZ
NUMBER		DESCRIPTION	RECOMMENDED
NUMBER	CHARACTER		TRANSLITERATION
14	Ç	C cedilla	С
15	Ð	Eth	D
16	Ď	D caron	D
17	É	E acute	Е
18	È	E grave	Е
19	Ê	E circumflex	Е
20	Ë	E diaeresis	Е
21	Ě	E caron	Е
22	Ė	E dot accent	Е
23	Ē	E macron	Е
24	Ę	E ogonek	Е
25	Ĕ	E breve	Е
26	Ĝ	G circumflex	G
27	Ğ	G breve	G
28	Ġ	G dot accent	G
29	Ģ	G cedilla	G
30	Ħ	H bar	Н
31	Ĥ	H circumflex	Н
32	1	I without dot (Turkey)	I
33	Í	I acute	I
34	ì	I grave	I
35	î	I circumflex	I
36	Ï	I diaeresis	I
37	Ĩ	I tilde	I
38	İ	I dot accent	I
39	Ī	I macron	I
40	Į	I ogonek	I
41	Ĭ	I breve	I
42	Ĵ	J circumflex	J
43	Ķ	K cedilla	K
44	Ł	L slash	L
45	Ĺ	L acute	L
46	Ľ	L caron	L
47	Ļ	L cedilla	L
48	Ŀ	L dot	L
49	Ń	N acute	N
50	Ñ	N tilde	N
51	Ň	N caron	N
52	Ņ	N cedilla	N
53	Ŋ	Eng	N
54	Ø	O slash	0



SEQUENCE NUMBER	NATIONAL CHARACTER	DESCRIPTION	MRZ RECOMMENDED TRANSLITERATION
55	Ó	O acute	0
56	Ò	O grave	0
57	Ô	O circumflex	0
58	Ö	O diaeresis	OE
59	Õ	O tilde	0
60	Ő	O double acute	0
61	Ō	O macron	0
62	Ŏ	O breve	0
63	Ŕ	R acute	R
64	Ř	R caron	R
65	Ŗ	R cedilla	R
66	Ŗ Ś	S acute	S
67	Ŝ	S circumflex	S
68	Š	S caron	S
69	Ş	S cedilla	S
70	Ŧ	T bar	T
71	Ť	T caron	T
72	Ţ	T cedilla	T
73	Ú	U acute	U
74	Ù	U grave	U
75	Û	U circumflex	U
76	Ü	U diaeresis	UE
77	Ũ	U tilde	U
78	Ŭ	U breve	U
79	Ű	U double acute	U
80	Ů	U ring	U
81	Ū	U macron	U
82	Ų	U ogonek	U
83	Ŵ	W circumflex	W
84	Ý	Y acute	Y
85	Ŷ	Y circumflex	Y
86	Ÿ Ź	Y diaeresis	Y
87	Ź	Z acute	Z
88	Ž	Z caron	Z
89	Ż	Z dot	Z
90	Þ	Thorn (Iceland)	TH
91	Æ	Ligature A E	AE
92	IJ	Ligature IJ	IJ
93	Œ	Ligature OE	OE
94	В	Double s (Germany)	SS



Appendix 2: Comparison of Names in Standard Passports

The following examples are not real. They are for a made-up country named Utopia. Utopia is shown as P<UTO in the first five characters of the MRZ.

The examples show how names in the MRZ should be placed correctly into SEVIS.

EXAMPLE

1 **Name:** Anna Maria Eriksson

VIZ: ERIKSSON, ANNA MARIA

MRZ: P<UTOERIKSSON<<ANNA<MARIA<<<<<<

SEVIS: *Surname/Primary Name: Eriksson

First Name: Anna Maria

Preferred Name: Anna Maria Eriksson **Passport Name:** Eriksson Anna Maria

2 Name: Susie Margaret Smith-Jones

VIZ: SMITH-JONES, SUSIE MARGARET

MRZ: P<UTOSMITH<JONES<<SUSIE<MARGARET<<<<<

SEVIS: *Surname/Primary Name: Smith Jones

Given Name: Susie Margaret

Preferred Name: Susie Margaret Smith-Jones **Passport Name:** Smith Jones Susie Margaret

3 **Name:** Deborah Heng Ming Lo

VIZ: HENG, DEBORAH MING LO

MRZ: P<UTOHENG<<DEBORAH<MING<LO<<<<

SEVIS: *Surname/Primary Name: Heng

Given Name: Deborah Ming Lo

Preferred Name: Deborah Heng Ming Lo **Passport Name**: Heng Deborah Ming Lo

4 Name: Enya Siobhan O'Connor

VIZ: O'CONNOR, ENYA SIOBHAN

MRZ: P<UTOOCONNOR<<ENYA<SIOBHAN<<<<

SEVIS: *Surname/Primary Name: OConnor

Given Name: Enya Siobahn

Preferred Name: Enya Siobhan O'Connor **Passport Name:** OConnor Enya Siobhan



5 **Name:** Martin Van Der Muellen

VIZ: VAN DER MUELLEN, MARTIN

MRZ: P<UTOVAN<DER<MUELLEN<<MARTIN<<<<<<<

SEVIS: *Surname/Primary Name: Van Der Muellen

Given Name: Martin

Preferred Name: Martin Van der Muellen **Passport Name:** Van Der Muellen Martin

6 Name: Arkfreith (Single names must be entered in the Surname field, regardless of

whether they are listed as given or family names in the passport VIZ.)

VIZ: ARKFREITH

MRZ: P<UTOARKFREITH<>>>>>>>>

SEVIS: *Surname/Primary Name: Arkfreith

Given Name:

Preferred Name: Arkfreith **Passport Name**: Arkfreith

7 Name: Nilavadhanananda Chayapa Dejthamrong Krasuang

VIZ: NILAVADHANANANDA, CHAYAPA DEJTHAMRONG KRASUANG MRZ: P<UTONILAVADHANANANDA<CHAYAPA<DEJTHAMRONG<K

SEVIS: *Surname/Primary Name: Nilavadhanananda

Given Name: Chayapa Dejthamrong Krasuang **Preferred Name:** Chayapa Nilavadhanananda

Passport Name: Nilavadhanananda Chayapa Dejthamrong K

8 **Name:** Sam MMA Smith

VIZ: SMITH, SAM MMA

MRZ: P<UTOSMITH<<SAM<MMA<<<<<<<<

SEVIS: *Surname/Primary Name: Smith

Given Name: Sam MMA
Preferred Name: Sam Smith
Passport Name: Smith Sam MMA

9 **Name:** Hsiu-Chiao Fan

VIZ: FAN, HSIU-CHIAO

ALSO KNOWN AS: SALLY FAN

MRZ: P<TWNFAN<<HSIU<CHIAO<<<<<<

SEVIS: *Surname/Primary Name: Fan

Given Name: Hsiu Chiao

Preferred Name: Sally Fan or Hsiu-Chiao Fan

Passport Name: Fan Hsiu Chiao



User Guide

Appendix 3: Exceptional Situations

Not all passports comply with MRZ standards. Some are missing an MRZ altogether. The following examples offer guidance on how to handle those types of passports.

Note: School/sponsor officials <u>always</u> have the ability to make the final decision when entering names.

Missing Passport MRZ

Name: Fatima Haidari (Name as written on school application)

VIZ: FATIMA HAIDARI D/O MIR AHMAD (Note: d/o = daughter of)

MRZ: No MRZ available

SEVIS: *Surname/Primary Name: Haidari

Given Name: Fatima

Preferred Name: Fatima Haidari

Passport Name:

Name: Fardeen Osmany (Name as written on school application)

VIZ: FARDIN S/O ABDULLAH (Note: s/o = son of)

MRZ: No MRZ available

SEVIS: *Surname/Primary Name: Abdullah

Given Name: Fardin

Preferred Name: Fardin Osmany

Passport Name:

In this case, the nonimmigrant explained that his given name is spelled either "Fardeen" or "Fardin." Osmany is his surname. Abdullah is his father. There is no U.S. visa or passport MRZ to follow as a guide. In this case, use what is in the passport VIZ until you see a government document that shows something different. The name can be changed in SEVIS later.

SEVIS Name Order

Burma (Myanmar), India and Kuwait

Passports from Burma, India, and Kuwait list names in given to surname order in both the VIZ and MRZ. Follow the student's request if:

- You have information from the student on the correct order of his/her name.
- The student's information is backed up by a U.S. visa.

Note: Even if a U.S. visa is not available, but the name follows the pattern above, it is probably safe to use that format. If you need to change the name in SEVIS later, you can do that.



Name: Chan Myae Wathon

VIZ: CHAN MYAE WATHON

MRZ: PVMMRCHAN<MYAE<WATHON<

SEVIS: *Surname/Primary Name: Wathon

Given Name: Chan Myae

Preferred Name: Chan Myae Wathon **Passport Name:** Chan Myae Wathon

India

Name: Kumar Vivek (All appearing under given name. Nonimmigrant and U.S.

visa indicate Kumar is given name and Vivek is surname.)

VIZ: KUMAR VIVEK

MRZ: P<IND<<KUMAR<VIVEK<<<<

SEVIS: *Surname/Primary Name: Vivek

Given Name: Kumar

Preferred Name: Kumar Vivek **Passport Name:** Kumar Vivek

Name: Sapna Gupta (All appearing under given name. Nonimmigrant and U.S.

Visa indicate Sapna is given name and Gupta is surname.)

VIZ: SAPNA GUPTA

MRZ: P<IND<<SAPNA<GUPTA<<<<<

SEVIS: *Surname/Primary Name: Gupta

Given Name: Sapna

Preferred Name: Sapna Gupta **Passport Name:** Sapna Gupta

Kuwait

Name: Abdullah A I S Alibraheem (All appearing under given name.

Nonimmigrant indicated Abdullah A I S are given and middle names and

Alibraheem is surname.)

VIZ: ABDULLAH A I S ALIBRAHEEM

MRZ: P<KWTABDULLAH<A<I<S<ALIBRAHEEM<<<<

SEVIS: *Surname/Primary Name: Alibraheem

Given Name: Abdullah A I S

Preferred Name: Abdullah A I S Alibraheem **Passport Name:** Abdullah A I S Alibraheem

Unclear Name Order

Some countries have a scrambled name order in passport VIZs and MRZs. They may list names in a different order from what we expect, but are relatively consistent in the order shown below.

Malaysia

In a passport's VIZ and MRZ, Malaysian names seem consistently ordered:

- 1. Given name
- 2 Surname
- 3. Middle name (usually two, if Chinese).

The U.S. Consulate correctly identified the surname and given names in the visa. However, at least one case has surfaced where the surname appears first in the passport MRZ. For Malaysian names, it seems safe to follow the nonimmigrants' recommendations for the name order. Check that the passport and U.S. visa agree with the example:

Name: Benjamin Hien Pin Lo (All appearing under given name. Nonimmigrant

indicated Benjamin Hien Pin is given (and middle) name and Lo is

surname.)

VIZ: BENJAMIN LO HIEN PIN

MRZ: P<MYSBENJAMIN<LO<HIEN<PIN<<<<<

SEVIS: *Surname/Primary Name: Lo

Given Name: Benjamin Hien Pin

Preferred Name: Benjamin Hein Pin Lo **Passport Name:** Benjamin Lo Hien Pin

Vietnam

In a passport's VIZ and MRZ, Vietnamese names seem to be consistently ordered:

- 1. Surname
- 2. Middle name
- 3. Given name

However, the U.S. visa shows the name in the correct order. For Vietnamese names, it seems safe to follow the nonimmigrants' recommendations for the name order. Check that the passport and U.S. visa agree with the example:

Name: Hang Thu Ngo (All appearing under given name. Nonimmigrant indicated

given name is Hang Thu and the surname is Ngo.)

VIZ: NGO THU HANG

MRZ: P<VNMNGO<<THU<HANG<<<<<<

SEVIS: *Surname/Primary Name: Ngo

Given Name: Hang Thu

Preferred Name: Hang Thu Ngo **Passport Name:** Ngo Thu Hang

Names-Related Resources

The following resources are available on Study in the States:

- SEVIS Name Standards FAQ
- <u>SEVIS Name Fields Job Aid</u>
- SEVP Fact Sheet SEVIS Names Standards

Bibliography

International Civil Aviation Organization. (2006). *Machine-readable Travel Documents Part 1: Machine-readable Passports*. Montreal: International Civil Aviation Organization.

Document Revision History

Date	Summary of Release	
April 17, 2015	Edited to conform to defined readability standard.	
October 30, 2014	Updated to reflect revised name standards.	
June 26, 2014	Updated to reflect Surname/Primary Name and Given Name fields; deleted transliteration of Cyrillic characters; changed order of names in Passport Name fields; and added paragraph on Names Report availability on July 25.	
June 22, 2014	Changed the fields to reflect elimination of Middle Name and change of name fields.	
May 16, 2014	Initial Release – Published during SEVIS Names and Addresses Webinar	